

Article

Alkaloids of Fagraea fragrans (Tembesu) Fruits

Dasril Basir¹, Miksusanti¹, Dian Dwita Maizur¹, Susilawati²

¹Department of Chemistry, Faculty of Sciences, Sriwijaya University, Inderalaya 30662, Indonesia ²Department of Parasithology, Faculty of Medicine, Sriwijaya University, Palembang, Indonesia.

* Corresponding Author: <u>debasrilchem@gmail.com</u>

Abstract

The aim of this paper is to visualize the alkaloids of *Fagraea fragrans* fruits therefore the fruits can be scientifically used as herb traditional medicines and phytocosmetics. Three alkaloids have successfully been identified from those *Fagraea fragrans* fruits, Loganiaceae. They are gentialutine, gentianine, and isaindigotone. The alkaloids were alternately explored by means of ether and 2% H₂SO₄ extractions. The sulphuric acid phase was naturalized with ammonium chloride and then extracted with ethyl acetate. The residue were then subjected to silica gel G60 (70-230 mesh) column chromatography and eluted with 40% ethyl acetate in *n*-hexane. The LC-MS spectral of alkaloids gave the protonated molecular ion peaks at m/z (*r.t. minute*) = 150.08 (*1.39*), 176.06 (*4.80*), and 351.37 (*5.24*) respectively.

Keywords: Alkaloids, Fagraea fragrans, tembesu, fruits.

Abstrak (Indonesian)

Article Info

2021

Received 21 April 2021 Received in revised 16 June

Accepted 18 June 2021

Available online 20 October

Tujuan dari paper ini adalah untuk memvisualisasi kandungan alkaloid buah tembesu (*Fagraea fragrans*) sehingga buah tembesu ini dapat diterima secara ilmiah sebagai obat tradisional herbal dan fitokosmetika. Tiga alkaloid telah berhasil diidentifikasi dari buah tembesu, *Fagraea fragrans*, Loganiaceae. Alkaloid tersebut adalah gentialutin, gentianin, and isaindigoton. Alkaloid tersebut secara ber-urutan dieksplorasi dengan cara ekstraksi menggunakan pelarut eter dan H₂SO₄ 2 %. Fase asam sulfat ini dinetralisir dengan ammonium khlorida dan kemudian diekstrak lagi dengan etil asetat. Residunya dipisahkan dengan menggunakan kolom kromatografi berisi silica gel G60 (70-230 mesh) dengan menggunakan eluen 40% etil asetat di dalam *n*-heksana. Spektral LC-MS dari alkaloid tersebut memberikan puncak puncak ion molekul terprotonasi pada m/z (*r.t. minit*) = 150.08 (*1.39*), 176.06 (*4.80*), and 351.37 (*5.24*)

Kata Kunci: Alkaloid, Fagraea fragrans, tembesu, buah.

INTRODUCTION

Phytochemical works were conducted on many parts of *Fagraea Fragrans* Roxb, Loganiaceae, such as isolated gentianine for antimalarial and antiamoebic from leaves, fruits, and twigs [1, 2], and isolated fagraldehyde for antiplasmodial from bark and leaves [3]. The secondary metabolites of *F. fragrans* fruits have also mapped recently [4] and now we report three simple alkaloids from these fruits in order to boost our people and industries to use these for both medicinal and phytocosmetics. In addition the fruits are available in big scale in Sumatran and Borneo Islands meanwhile they also contain phyto-chemical ingredients, i.e. 3.1% ursolic and oleanolic acids [5]. Alkaloids are basic nitrogenous compounds of plants or animal origin and Fase 2021 c lagi ografi tat di uncak , and

generally possessing a marked physiological action on man and animals. The nitrogen is usually contained in heterocyclic ring system and it mainly derived from amino acid. As a result the human beings are understanding the vitality of using natural products such as these fruits to lead a healthy life for both cosmetics and traditional medicines including Sumatran ladies [4, 5] and Tahitian women [6].

Alkaloids play an important role in the ecology of organisms which synthesize them. They are also playing an important role in the defense systems against pathogens and animals as well. The applications of alkaloids are not limited to biological control of herbivores but also have pharmacological, veterinary and medical importance.

Alkaloids showed strong biological effects on animal and human organisms in small doses. Alkaloids are present not only in daily life in food and drinks but also as stimulant drugs. They showed antiinflammatory, anticancer, analgesics, local anaesthetic and pain relief, neuropharmacologic, antimicrobial, antifungal, and many other activities. Alkaloids are diet ingredients, supplements, useful as and pharmaceuticals, in medicine and other applications in human life. Alkaloids are also important compounds in organic synthesis for searching new semisynthetic and synthetic compounds with possibly better biological activity then parent compounds [7, 8]. In the last ten years we have used the methanol extracts of Fagraea Fragrans Roxb fruits as phytocosmetics [4, 5] and now we are reporting their alkaloids. In addition the Fagrae fragrans is a potential and multipurpose indigenous plant species in Indonesia, especially in South Sumatra, West Borneo and Central Java and its fruits are also abundant to produse herb medicines and cosmetics in the future [9, 10].

MATERIALS AND METHODS Materials

Tembesu fruits (Figure 1), diethyl ether, n-hexane, ethyl acetate, silica gel plate, silica gel G60 (70-230 mesh) and dragendrof reagent.

Instrumentals

LC-MS Spectrometer, Xevo G2-XS QTOF [Channel: TOF MS^{E} (50-1200) 6eV ESI+ - Low CE (BPI)], and Gamax UV Lamp (254 nm and 366 nm).

Methods

LCMS operation

Mass spectrometry was performed on a LCMSMS Xevo, G2-XS Qtof (waters MS Technologies). Ionisation type is ESI. The scan range was from 100 to 1200 m/z. The capillary and cone voltage was at 0.8 kV and 30 kV, respectively and was used positive electron spray mode. The desolvation gas was set to 1000 L/h at a temperature of 500 °C and the cone gas was set to 50 L/h and the source temperature was set to 120 °C.

The UPLC analysis was perfomed using a Water Acquity Ultra Performance LC system. Chromatographic separation was carried out on an ACQUITY UPLC HSS T3 column (100 mm x 2.1 mm, 1.7 μ m) at a column temperature of 40 °C. The mobile phase consisted of solvent A (0.1% formic acid in water, v/v and solvent B (0.1% formic acid in acetonitrile), with gradient polarity from 95:0.5(A:B) to 0.5:95(A:B). The flow rate was set at 0.3 mL/min. The column and auto sampler were maintained at 40 °C and 20 °C,

respectively. The injection volume was 1 μ L. The data acquisition and processing were performed using UNIFI. The parameter was retention time (RT) in the range of 1-16 min.



Figure 1. Tembesu (Fagraea fragrans) fruits

Extraction of alkaloids

The dried powder of the F. fragrans fruits (1.2 kg) is basified with ammonium hydroxide and then macerated with ether (3 x 2.5 L) for 3 x 24 hours. The total ethers were concentrated to be 400 mL under reduced pressure and dropped to 1 L separating funnel. The 2.5 % sulphuric acid (500 ml) was added to the separating funnel and shake for 2 hours. The acid phase is moved to 1 L beaker glass, basified with ammonium hydroxide (pH 9-10), and then extracted with ethyl acetate (3 x 500 mL) by shacking in the separating funnel. The ethyl acetate (1.5 L) was dried with Na₂SO₄ anhydrous and evaporated by rotary evaporator under reduced pressure. The alkaloid residue is subjected to 70-230 mesh silica gel G60 column (20 gr) and eluted with 40% ethyl acetate in nhexane (2 L), see Figure 1. Seventy vials, each vial containing 10 mL eluent, were collected during this process. The vial number of 11 to 19 were combined and dried. It was checked by means of TLC, see figure 2 and then analyzed by LC-MS.





Figure 2. TLC of alkaloids in 40% ethyl acetate in nhexane under UV (a) 254 nm and (b) 366 nm.

Basir, et al.

Data Analysis

The results of LC-MS spectral analysis of alkaloids come from Fagraea fragrans fruits is given in Figure 3. The figure comprises structures, names, molecular weight (Mol.Wt.), percentage elementary (C, H, N, O in %), and molecular formula of alkaloids.





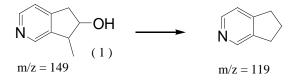
3-(4-Hydroxy-3,5-dimethoxy-benzylidene)-2,3-dihydro-1H-pyrrolo[2,1-b]quinazolin-9-one

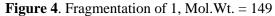
Figure 3. The correlation between chemical structures, molecular weight, and empirical formula of isolated alkaloids of *Fagraea fragrans* fruits.

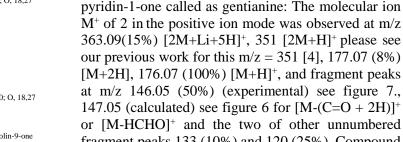
RESULTS AND DISCUSSION

It was obvious that *Fagraea fragrans* (tembesu) fruits contained some advantageous alkaloids for herbal medicine candidates, they were gentialutine, 7-Methyl-6,7-dihydro-5H-[2]pyridin-6-ol (*structure-1*); gentianine, 5-Vinyl-3,4-dihydro-pyrano[3,4-c]pyridin-1-one (*structure-2*); and isaindigotone, 3-(4-Hydroxy-3,5-dimethoxy-benzylidene)-2,3-dihydro-1H pyrrolo-[2,1-b]-quinazolin-9-one (*structure-3*), see Figure 3.

Compound-1; 7-Methyl-6,7-dihydro-5H-[2]pyridin-6ol called as gentialutine or venoterpine : The molecular ion M^+ of 1 in the positive ion mode was observed at m/z 151.09 (10%) [M+2H], 150.09 (75%) [M+H]⁺, 120 (100%) [M-(HCHO)]. Compound 1 had empirical formula C₉H₁₁NO in accordance with the molecular weight (Mol.Wt.) = 149, see Fig. 3 and its mass spectral is given in Figure 5 while its fragmentation reactions in Figure 4. It is still need to discuss if this compound is artefact of gentianine that is formed during exploration process.







120.08067

150.09126

210 07590

200

100

341 14910

300

400

Figure 5. Mass spectral of 1 with Mol.Wt. =149.

485 35708

Compound-2; 5-Vinyl-3,4-dihydro-pyrano - [3, 4-c]-

500

600

Observed mass [m/z]

700

900

800

1000

x

1.5e7

[Counts]

sity

ي ح 5e6

fragment peaks 133 (10%) and 120 (25%). Compound 2 had empirical formula $C_{10}H_9NO_2$ in accordance with the the molecular weight (Mol.Wt.) = 175, see Figure 3 and its mass spectral is given in Figure 7 while its fragmentation reactions in Figure 6.

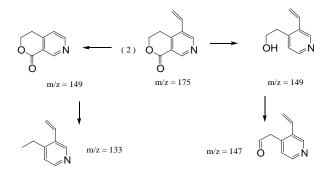


Figure 6. Fragmentation of 2, Mol.Wt. = 175.

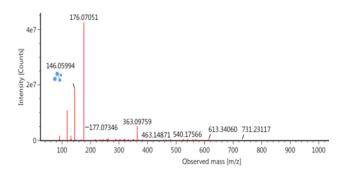
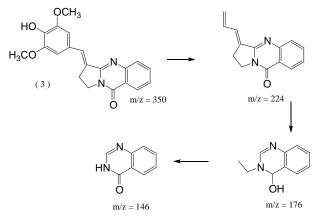


Figure 7. Mass spectral of 2 with Mol.Wt. = 175.

This compound was reported to have anti-diabetic, antipsychotic, hypotensive, diuretic and antiinflammatory actions. It could be used as a safe antihypertensive drugs [11], antimalarial agents [2, 12], antibacterial and antifungal [13].

*Compound-3;.*3-(4-Hydroxy-3,5-dimethoxy-benzyl idene)-2,3-dihydro-1H-pyrrolo[2,1-b]quinazolin-9one called as isaindigotone with new class of cytotoxic agents [14]: The molecular ion M⁺ of 3 in the positive ion mode was observed at m/z = 723.24 (3%) [2M+Na], 524.18 (12%), 352.13 (25%) [M+2H], 351.13 (100%) [M+H]⁺, 224.11 [223.11 + H]⁺, (72%), 222.11 (78%) [M-C₆O₃H₇ - 2H]⁺, 176.07 (95%) [M- (phenyl-CH=C + 2OCH₃ + OH)]⁺, 146.05 (70%) [M-(phenyl-CH=C-CH₂-CH₃+2OCH₃+OH)]⁺.

Compound 3 had empirical formula $C_{20}H_{18}N_2O_4$ in accordance with the molecular weight (Mol.Wt.) = 350, see Figure 3 and its mass spectral is given in Figure 9 while its fragmentation reactions in Figure 8.





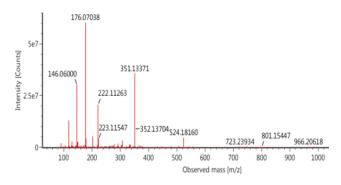


Figure 9. Mass spectral of 3 with Mol.Wt. = 350

Isaindigotone which a compound comprises a pyrrolo [2,1-*b*] quinazoline moiety conjugated with a benzylidene group [15] was reported highly selective ligands for telomeric G-quadruplex DNA [16]. Isaindigotone is an alkaloid isolated from the root of the traditional Chinese herb *Isatis indigotica* Fort. This compound is reported to exhibits excellent effects against influenza, epidemic hepatitis, and epidemic encephalitis [17]. Isaindigotone also inhibited 5-lipoxy-genase activity and leukotriene B(4) production

[18, 19]. Now we first report the compound 3 come from *Fagraea fragrans* Roxb fruits.

CONCLUSION

The alkaloids of *Fagraea fragrans* (Tembesu) fruits, i.e. gentianine and isaindigotone, were boosting the application these fruits to be our traditional medicines for herb candidate due to those compounds were well known anti-malarial, anti-diabetic, anti-influenza agents or as phytocosmetics with their efficacy as anti-cancer, anti-inflammatory, and anti-microorganism.

ACKNOWLEDGMENT

The research/publication of this article was funded by DIPA of Public Service Agency of Universitas Sriwijaya 2021. SP DIPA-023.17.2.677515 /2021, On November 23, 2020, In accordance with the Rector's Decree Number: 0010/UN9/SK.LP2M.PT/2021, On April 28, 2021.

REFERENCES

- A. S. Wan and Y. L. Chow, "Alkaloids of *Fagraea fragrans* Roxb," *J. Pharm. Pharmacol.*, vol. 16, no. 7, pp. 484-486, 1964.
- [2] P. N. Natarajan, A. S. Wan and V. Zaman, "Antimalarial, Antiamoebic and Toxicity Tests on Gentianine," *Planta Med.*, vol. 25, no. 3, pp. 258-260, 1974.
- [3] M. C. Jonville, M. Capel, M. Frederich, L. Angenot, G. Dive, R. Faure, N. Azas and E. Olliver, "Fagraldehyde, a Secoiridoid Isolated from Fagraea fragrans," *J. Nat. Prod.*, vol. 71, no. 12, pp. 2038-2040, 2008.
- [4] D. Basir, Harmida and Julinar, "Secondary Metabolite Profile of *Fagraea fragrans* Fruits Identified with LCMS/MS: The Fruits for Herbal Cosmetic," *AIP Conf. Proc.*, vol. 2243, no. 1, p. 020004, 2020, doi: 10.1063/5.0001088.
- [5] D. Basir and J. Julinar, "The Restorative cosmetic constituents of *Fagraea fragrans* fruits," *Indonesian J. Chem.*, vol. 12, no. 1, pp. 84-88, 2012.
- [6] K. Hughes, R. Ho, C. Chazaud, S. Hermitte, S. Greff, J. F. Butaud, E. Filaire, E. Ranoulle, J. Y. Berthon and P. Raharivelomanana, "In Vitro Hair Dermal Papilla Cells Induction by *Fagraea berteroana*, a Tree of the Marquesan Cosmetopoeia (French Polynesia)", *Cosmetics*, vol. 8, no. 1, p. 13, 2021.
- [7] S. Nivetha and R. D. Vetha, "Antimicrobial Activity of *Azadiracta indica*, *Lawsonia inermis*, and *Aloe barbadensis* Leaves againts Some

Indones. J. Fundam. Appl. Chem., 6(3), 2021, 64-68

Multidrugs Resistant Microorganisms," J. Chem. Pharm. Res., vol. 11, no. 10, pp. 40-47, 2019.

- [8] J. Kurek, "Introductory Chapter: Alkaloids-Their Importance in Nature and for Human Life", In Alkaloids-Their Importance in Nature and Human Life, 2019, doi: 10.5772/intechopen.85400, 2019.
- [9] B. Yingngam, and A. H. Brantner, "Factorial design of essential oil Extraction from *Fagraea fragrans* Roxb, Flower and Evaluation of its Biological Activities for Perfumery and Cosmetic Applications". *Int. J. Cosmet. Sci.*, vol. 37, no. 3, pp. 271-281, 2015.
- [10] Brasmasto, Yulianti, D. J. Sudrajat, "Karakteristik Morfo-fisiologi Daun dan Benih Tembesu dari 5 Populasi di Jawa Baran dan Sumatra Selatan", *J. Penelit. Hutan. Tanam.*, vol. 15, no.1, pp, 1-15, 2018.
- [11] H. Vaidya, R. K. Goyal and S. K. Cheema, "Antidiabetic Activity of Swertiamarin is due to an active metabolite, gentianine, that upregulates PPAR-y gene expression in 3T3-L1 Cells", *Phytother Res*, vol. 27, no. 4, pp: 624-627, 2013.
- [12] A. Singh, "Phytochemical of Gentianaceae: A Review of Pharmacological Properties", *International Journal of Pharmaceutical Science* and Nanotechnology, vol. 1, no. 1, 33-36, 2008.
- [13] E. Mansoor, Zaidi, I. M Zaidi and M. A. K, Malghani, "Biological Efficacy of the Extracts and Pure Compound of Gentiana oliveri," *Pak. J. Biol. Sci.*, vol. 2, nol. 3, pp. 807-808, 1999.
- [14] Q. K. Yin, C. X. Wang, Y. Q. Wang, Q. L. Guo, Z. L. Zhang, T. M. Ou, S. L. Huang, D. Li, H. G. Wang, J. H. Tan and S. B. Chen, "Discovery of Isaindigotone Derivatives as Novel Bloom's Syndrome Protein (BLM) Helicase Inhibitors That Disrupt the BLM/DNA Interactions and Regulate the Homologous Recombination Repair," *J. Med. Chem.*, vol. 62, no. 6, pp. 3147– 3162, 2019.
- [15] J-F Liu, P. Ye, K. Sprague, K. Sargent, D. Yohannes, C. M. Baldino, C. J. Wilson and S. C. Ng, "Novel One-Pot Total Syntheses of Deoxyvasicinone, Mackinazolinone, Isaindigotone, and Their Derivatives Promoted by Microwave Irradiation", *Org. Lett.*, vol. 7, no. 15, 3363-3366, 2005.
- [16] J. H. Tan, T. M. Ou, J. Q. Hou, Y. J. Lu, S. L. Huang, H. B. Lou, J. Y. Wu, Z. S. Huang, K. Y. Wong and L. Q. Gu, "Isaindigotone Derivatives : A New Class of Highly Selective Ligands for Telomeric G-Quadruplex DNA," J. Med. Chem., vol. 52, no. 9, pp. 2825-2835, 2009.

- [17] T. Che, Y. Q. Wang, Z. L. Huang, J. H. Tan, Z. S Huang and S. B. Chen, "Natural Alkaloids and Heterocycles as G-Quadruplex Ligands and Potential Anticancer Agents," *Molecules*, vol. 23, no. 2, p. 493, 2018.
- [18] Z. Y. Sun, X. N. Wang, S. Q. Cheng, X. X. Su, T. M. Ou, "Developing Novel G-Quadruplex Ligands: From Interaction with Nucleic Acids to Interfering with Nucleic Acid–Protein Interaction," *Molecules*, vol. 24, no. 3, p. 396, 2019.
- [19] P. Molina, A. Tárraga, A. Gonzalez-Tejero, I. Rioja, A, Ubeda, M. C. Terencio, M. J. Alcaraz, "Inhibition of Leukocyte Functions by the Alkaloid Isaindigotone from Isatis indigotica and Some New Synthetic Derivatives," *J. Nat. Prod.*, vol. 64, no. 10, pp. 1297-1300, 2001.